

Indicator

17-540354











17-540354 Indicator

_	_	_		-
ь.	к	()	N	

Front dimension: Ø 25 mm

Front form: Round

Reflector: Metal, polished chromium-plated

MOUNTING

Design: Raised

Mounting cut-out: Ø 22.3 mm

Mounting type: Panel mounting

OPERATING-/INDICATION PART

Lens: round

Illumination colour: Red / Yellow / Green

ELECTRICAL CHARACTERISTICS

Operating voltage: 24 V DC $\pm 10 \%$

Operation current: 24 - 50 mA \pm 15 %

Lumi. Intensity: 51/92/120 mcd

Polarity: Anode (+) Brass plug-in connector

Cathode (-) Brass tinned plug-in connector

MECHANICAL CHARACTERISTICS

Terminal: Plug-in terminal, 2.8 x 0.8 mm

Tightening torque: Fixing nut max. 0.2 Nm

Weight:	0.042 kg
---------	----------

AMBIENT CONDITION

IP Protection: IP40 front side, IP65 front side, according to IEC 60529

Operating temperature: $-20 \, ^{\circ}\text{C} \, ... + 60 \, ^{\circ}\text{C}$

Storage temperature: $-25 \, ^{\circ}\text{C} \, ... + 80 \, ^{\circ}\text{C}$

CERTIFICATE

Approbations: UL

Conformities: 2011 / 65 / EC (RoHS), 2014 / 35 / EU (230 VAC)

REACH: REACH compliant

RoHS: RoHS compliant

OTHER

Short Description: Indicator, Ø 22.3 mm, Ø 25 mm, Round, Plug-in terminal, 2.8 x 0.8 mm, Red /

Yellow / Green

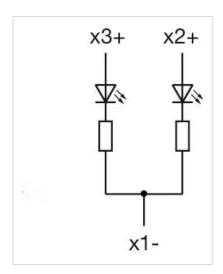
Kind of illlumination: Tri-colour-LED

Hints: Connectors: Brass terminal = anode (+); brass tinned terminal = cathode (-),IP67

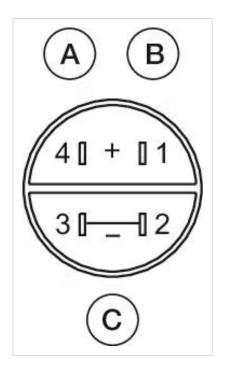
front side gap between LED and reflector and gap between reflector and frontplate sealed to IP67 when using the supplied gasket.,The plastic is limited resistant to

chemicals.

Wiring diagrams:



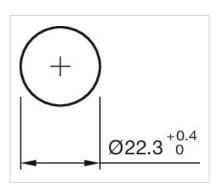
Component layouts:



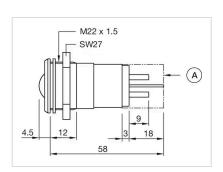
A = Green B = Red

C = common cathode

Mounting cut-outs:



Dimension drawings:



A = Protection tube